

# Blasting Triatomic Molecules

Lana Chaleunrath-Pham KState REU 2022






# What? Why?



- Figure out geometries of molecules
- Coulomb Explosion Imaging (CEI)








# Coulomb Explosion

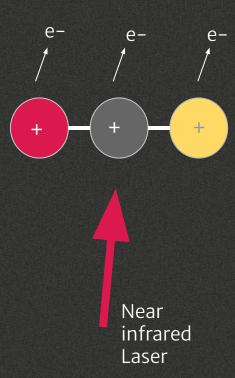






# Coulomb Explosion







# Coulomb Explosion



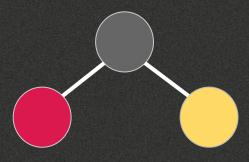






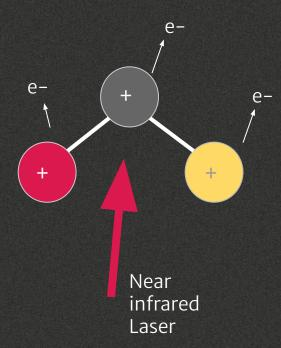








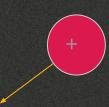












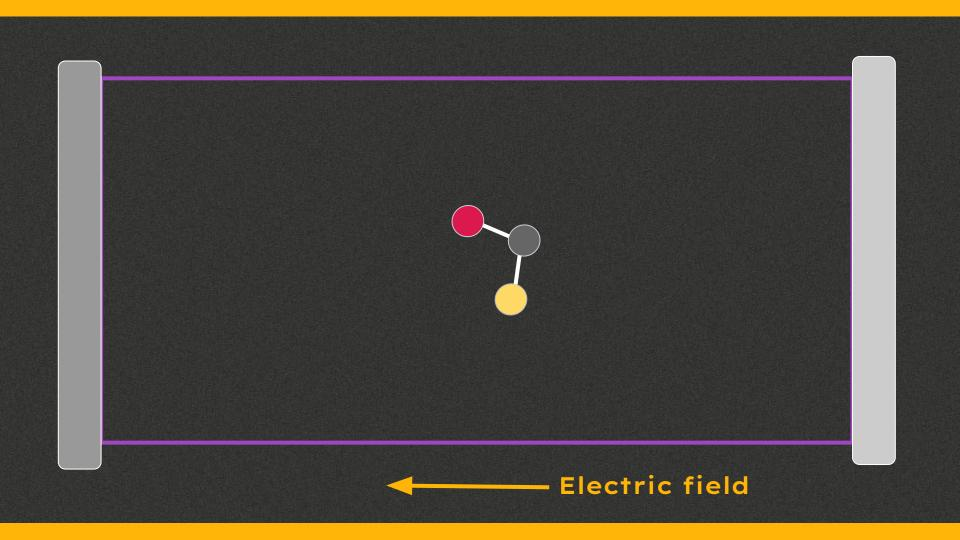


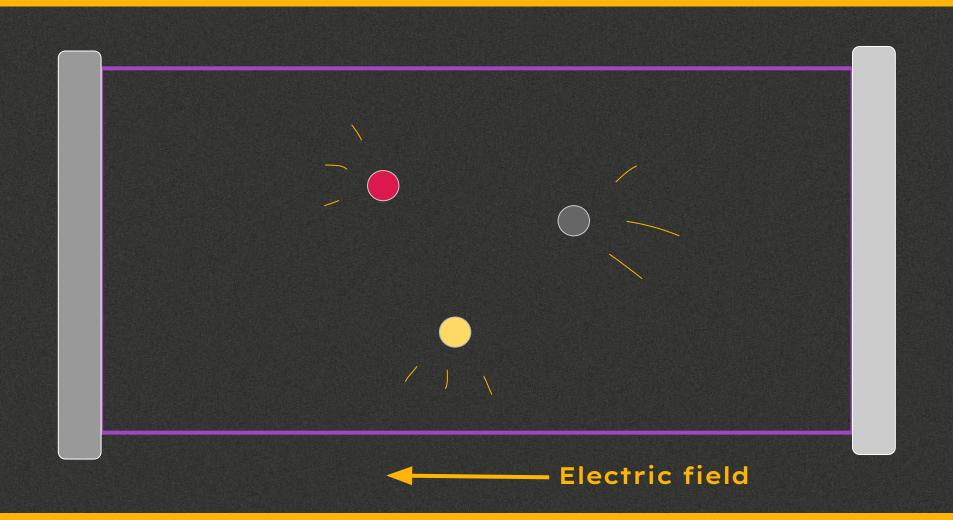


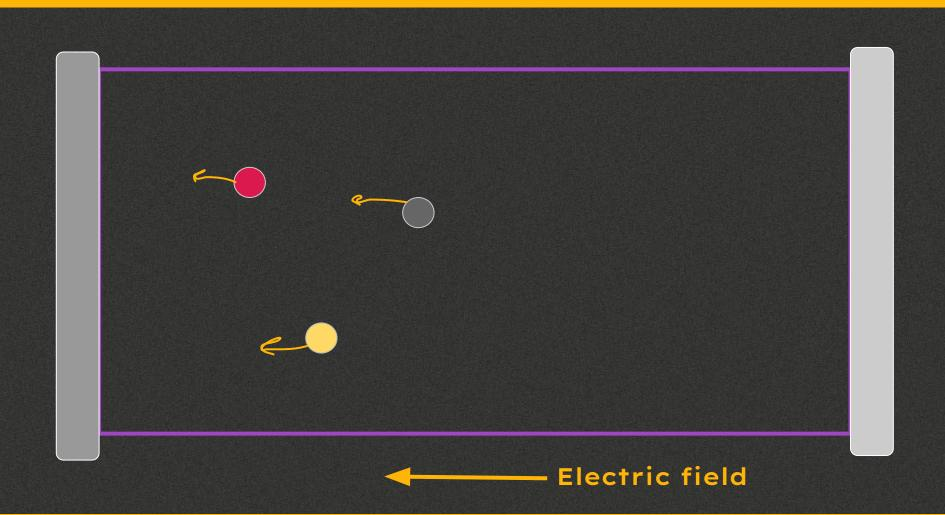


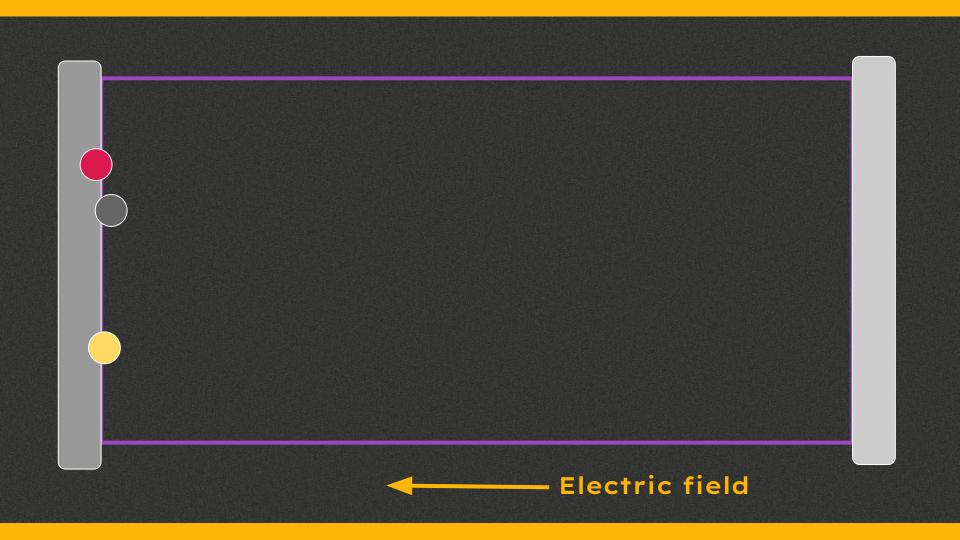














#### Parameters



#### Four settings:

-Two pulse durations: 28fs & 56fs

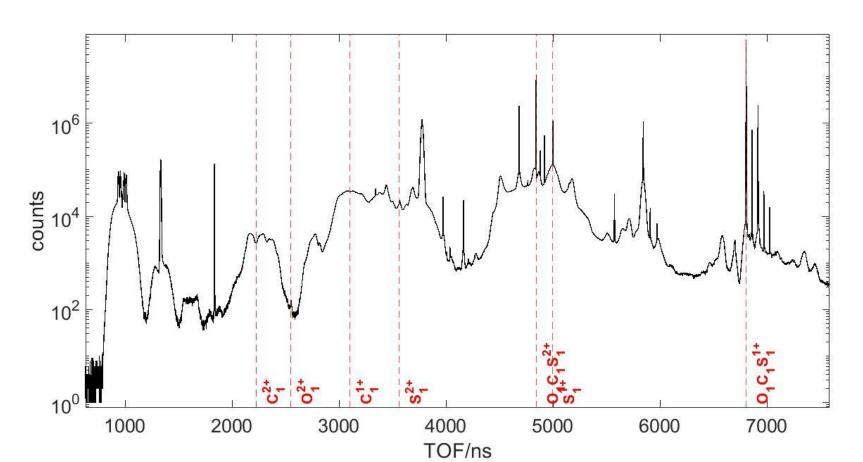
-Two laser powers: 125mW & 250mW

#### Do these factors change coulomb explosion patterns?

Comparing Carbonyl Sulfide (OCS) data from 250mw 28fs and 56fs



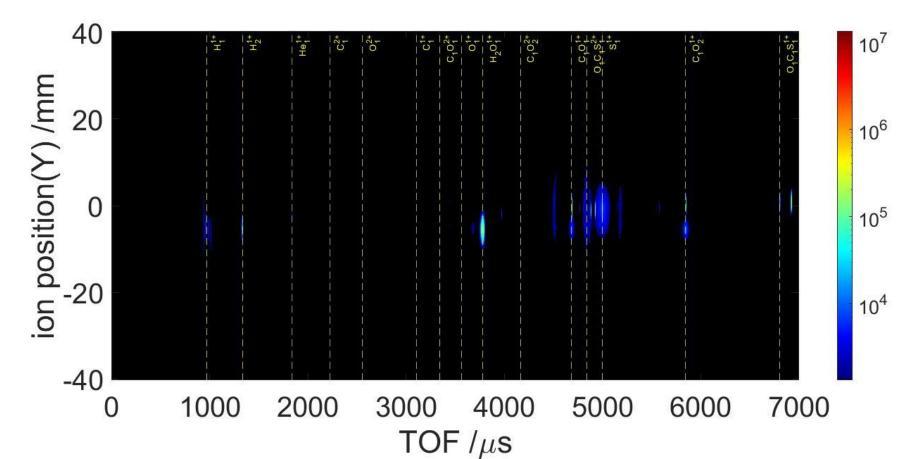
# **\*** Time Of Flights (TOF) at 250mW, 28fs **\***





## Y positions (at 250mW, 28fs)

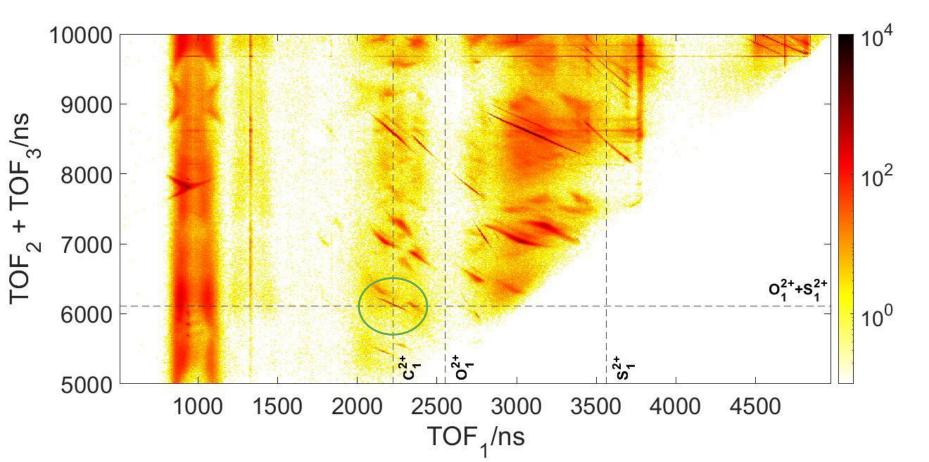






### Three-Body Plot

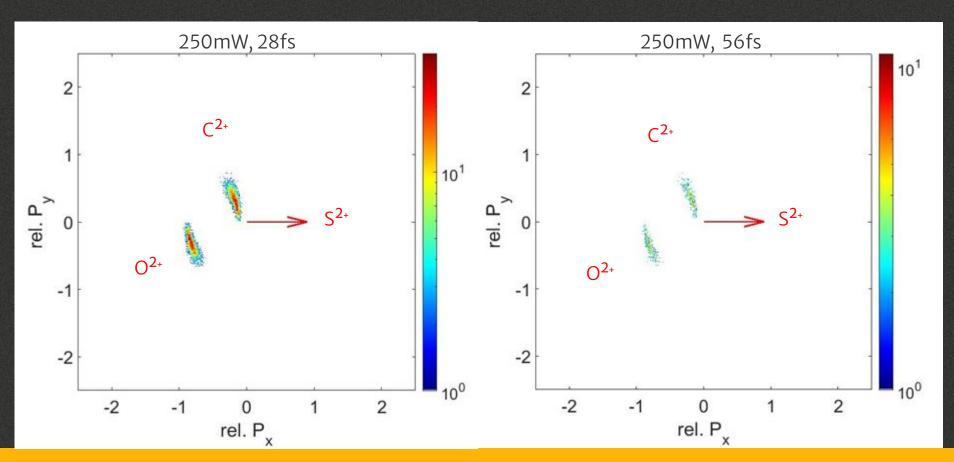






#### Newton Plots (C<sup>2+</sup> O<sup>2+</sup> S<sup>2+</sup> )

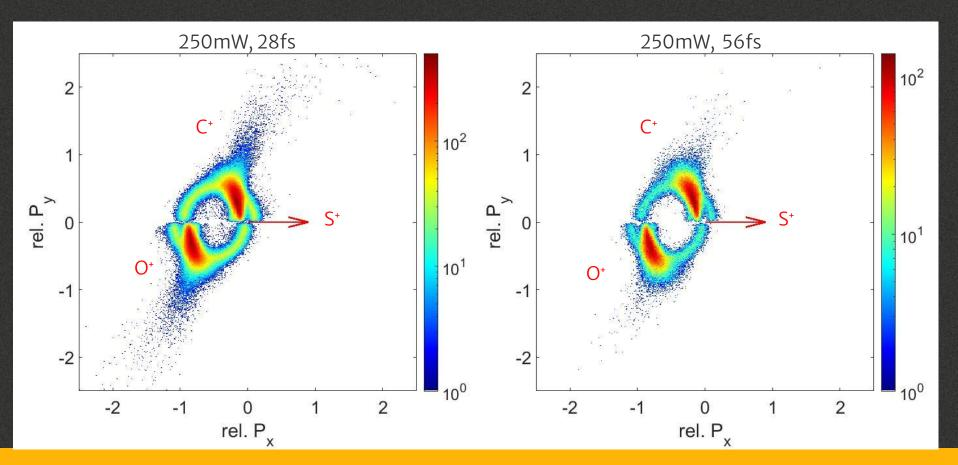


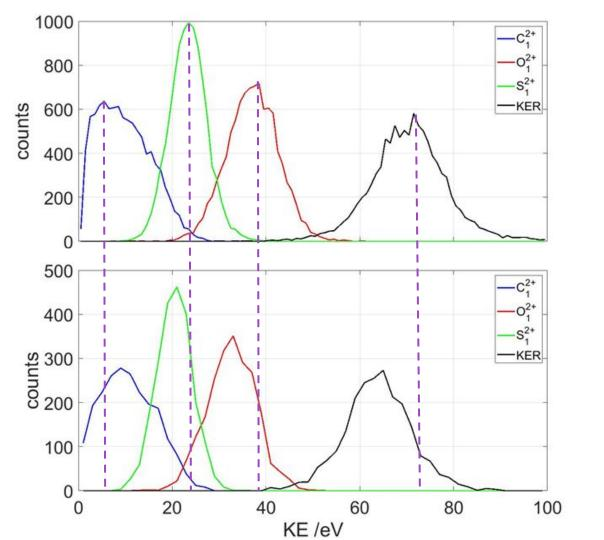




#### Newton Plots (C<sup>+</sup> O<sup>+</sup> S<sup>+</sup> )









### Kinetic Energy Release (KER)

Run1222, 250mW, 28fs

Run1222, 250mW, 56fs











#### Is that all?



- Yes
- Newton plots showing how the molecule breaks up
- OCS data analysis was fun
- Great time in the lab and witnessing how data collection works



## Acknowledgements



- Daniel Rolles, Artem Rudenko
- Keyu Chen, Surjendu Bhattacharyya, Anton Khmelnitskiy
- Anbu Venkatachalam, Huynh Lam, John Searles, Zane Phelps
- Kim Coy, Bret Flanders, Loren Greenman
- James R MacDonald Laboratory
- National Science Foundation



Department of Physics



#### References



- Maharjan, C. M. (2007). Momentum imaging studies of electron and ion dynamics in a strong laser field. Kansas State University.
- Wales, B., Bisson, É., Karimi, R., Beaulieu, S., Ramadhan, A., Giguère, M., ... & Sanderson, J. (2014). Coulomb imaging of the concerted and stepwise break up processes of OCS ions in intense femtosecond laser radiation. *Journal of Electron Spectroscopy and Related Phenomena*, 195, 332–336.
- Wang, B., Han, J., Zhu, X., Wei, L., Ren, B., Zhang, Y., ... & Wei, B. (2021). Dissociative ionization of OCS induced by highly charged ion impact. *Physical Review A*, 103(4), 042810.

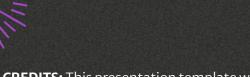


Department of Physics





# THANK YOU!



**CREDITS:** This presentation template was created by **Slidesgo**, including icons by **Flaticon**, infographics & images by **Freepik**